

Rewarding Risky Play

A message from Life Floor CEO Jonathan Keller

2019 has been, without a doubt, a landmark year in the history of our company.

With the creation of **NSF/ANSI 50's new standard for interactive water play venues** this summer, we're celebrating that Life Floor is more than just a safety surface. All over the world, more and more people are choosing Life Floor because it means their customers, guests, and communities can play more in water when they're playing on Life Floor.

In 2016, I had the honor of presenting our white paper, "Splash Pads Need Safety Surfaces," to the NSF/ANSI 50 joint committee on aquatic recreation, which proposed that NSF could create a rigorous, performance-based standard for splash pad surfaces. Throughout the process, we were struck again and again by the professionalism and incredible expertise present in our industry, as so many partners across the world offered advice and insight into the fledgling standard. To learn more about the results, check out page 6 of this lookbook or visit our webpage at lifefloor. com/NSF50 to find out more about what this standard will mean for you and your facility.

In creating the new safety standard, we also learned a great deal about our colleagues in splash pad feature manufacturing. More than anything, we learned that "**risky play**" was at the heart of so many splash pad designs, the theory that play that encourages risk-taking is invaluable for childhood development. Wouldn't applying safety surfacing to a splash pad just be "bubble wrapping" kids? (Someone actually said this to me!)

The truth is, the point of splash pads has never been to interact with a risky surface. We're based in Minnesota, so we're pretty familiar with the recreational area that's supposed to have a risky surface. It's called an **ice skating rink**. A splash pad, on the other hand, is intended for play in spraying, splashing, and dumping water. **With this in mind, Life Floor actually enables kids to do more in water**, **including risky play.** Concrete and other conventionally-surfaced splash pads have always put restrictions on play. Running, jumping, rolling—these activities could be dangerous, or at least very uncomfortable, on a hard, abrasive floor. On Life Floor splash pads, we've seen kids run, jump, roll, wrestle, tumble, do handstands, all while playing in water. Safety surfacing encourages kids to spend more time on splash pads, exploring, connecting, and playing just the way they want to.

The goal of splash pad play is to have fun, experiment, and take risks by moving in water and interacting with water and water features. Surfacing should be serving this goal. All over the world, word is catching on, from sunny Australia, back home to Minnesota, where the weather is already getting cooler, and we're already hitting the ice. We love risky play, but we love risky play on Life Floor even more.

On behalf of the Life Floor team,







What's New?

- **NSF 50 Announcement**
- Perfect Day at CocoCay
- 12 Australia Zoo
- Sugarworld 16
- Westfield Memorial Pool 20
- Vidanta Riviera Maya 24

Studio

- **Color Options**
- 32 Themes
- Hexagons/Rectangles 38
- 40 Squares
- 42 Triangles
- 44 Inlaid Designs
- 46 Fun Spot: America
- 48 Patterns
- 50 Ripple
- 52 Slate
- **Depth Markers** 54
- 56 Slide Pads
- **Transition Strips**
- **Drain Cover**
 - Coping and Wraps

Featured Applications

- Atlantis the Palm
- Splash Pads
- 70 **LEGOLAND®**
- 72 The Beach

88

- 74 Indoor Pool Decks
- 82 **Outdoor Pool Decks**
- 84 Under Multi-level Play Structures
- On Multi-level Play Structures 90 Zero Depth Entries
- Edge Pads and Slide Towers
- 94 Cruise Ship Water Parks
- InsideEdge Announcement
- **Technical Data**

Life Floor is a foam-rubber aquatic safety surface designed for use in wet areas with barefoot traffic. Created as an alternative to concrete and other conventional materials, Life Floor is the only safety surface specifically designed and engineered to perform in aquatic environments.

Why do people love to walk* on Life Floor?

Life Floor combines award-winning safety with unparalleled design capabilities, delivered by an expert team committed to a world-class experience for everyone who interacts with our products.

All over the world, people trust Life Floor to make their aquatic environments look and feel extraordinary.

*While on Life Floor, people also love to run, jump, roll, somersault, dance, dip, cha-cha, skip, saunter, sashay, wiggle, twist, twirl, whirl, or even do a handstand or two.





The **Next Revolution** in Aquatics is here. **Life Floor** is Leading the Way.

In 2019, after four years of research, testing, and careful deliberation, NSF/ANSI 50 has created a new standard for splash pad surfaces, recommending that all splash pads now include a surface that is both cushioned and slip-resistant with the ability to perform in the aquatic environment.

pad injurius using a surface, both cushioned and slip-resistant with the ability to perform in the aquatic environment.

This standard was created with the knowledge that playgrounds and splash pads are used in remarkably similar ways. **Splash pads are simply playgrounds + water.** As a result, they share some similar safety concerns. Most importantly, splash

pad injuries could be mitigated or prevented by using a safety surface—namely, a surface that is both cushioned and slip-resistant without being abrasive

Life Floor is the first surface in the world to meet this new standard, and we're proud to contribute to the process of creating these new safety requirements. Life Floor is here to help you understand what the new standard means for your facility or for your clients. Visit lifefloor.com/NSF50 to watch our intro video and more.





Families relax on white sand beaches,

or take on the challenge of the tallest waterslide in North America. For the youngest vacationers, **Splashaway Bay** is something truly special, stocked with splash and spray features and crowned with a play structure by **Vortex**.

With a design by **Martin Aquatics**, Life Floor brings the bright colors of the features, slides, and play structure to the play surface, so kids can run from starfish to starfish, or jump between gumdrops. Life Floor lets kids play actively and enjoy the day playing freely, safely, and imaginatively.



Coco Cay

Facility: Coco Cay

Location: Little Stirrup Cay, The Bahamas

Install Date: May 2019
Installer: Inside Edge
Designers: Martin Aquatic
Square footage: 5,656 sq ft

Tile: Ripple 2.0

Colors: Aviator, Iceberg, Limelight, Ocean,

Sunshine, and Turquoise



Discover More At



While many zoos strive to present their attractions through scientific objectivity, **Australia Zoo** takes a different approach. Yes, science is important, even paramount, but there's no attempt at objectivity.

The people at Australia Zoo absolutely love animals, and they want you to love them, too.











In reality, you're experiencing the animals and their habitats through a personal lens, the infectious water recycling components to reduce waste. But enthusiasm of the great Steve Irwin and his family. Animals are named, you can pet kangaroos, you that would keep their littlest guests safe, active, can even cuddle with a koala. Where many zoos and fully immersed in the fun of nature and water. seem designed around separation and observation from a distance, the animal enclosures at Australia colours which have certainly added to the fun and are open and sprawling. The point is to forge a personal connection to the animals as individuals, to develop the passion Steve Irwin was known for, and experience the environment not only with your a soft, non-slip surface which has received fantastic eyes, but with your body and your heart.

Zoo has a created a beautiful splash pad at the center of their Laughing Lolly Shop and Water Park, a place where kids can not only play and cool off in the blazing Queensland sun, but also to explore beautiful sculptures of Australian animals, designed by the Zoo's artist team.

True to their environmental mission, they use the splash pad needed the final touch of a surface

"The floor added some bright, attractive excitement. It allowed us to be flexible and creative in our design and planning which created a wonderful finished product. Life Floor has given us feedback from our guests. The installation has For this reason, it's no surprise that Australia made it far more enjoyable for little people, rather than the more common, abrasive surfaces that are used," said Darren Gertler, Director of Marketing for the Australia Zoo about why they chose Life Floor for this world-class feature.

> "The safety and comfort of our guests is paramount, so when choosing a surface one of our priorities was something safe and knee-friendly. Many hours were spent considering this and we found that Life Floor certainly ticked all our boxes!"




Australia Zoo

Facility: Australia Zoo Location: Beerwah, Australia **Install Date:** March 2018

Installer: Life Floor Australia + New Zealand

Designers: Australia Zoo Square footage: 2,368 sq ft

Tile: Ripple 2.0





Sugarworld Waterpark is pretty sweet.

Located near the site of an old sugar mill, this council-owned waterpark is the centerpiece of the lucky community of Edmonton outside Cairns, Australia. The surrounding area, is home to many one not-so-native species of peacock.

As a central place for the community to connect and for local kids to cool off in the Queensland heat, the park features a **7,000 square foot play** pool, complete with a kid's play structure for kids to climb, spray, splash. The Cairns council knew native species of plants and Australian wildlife, and how important impact cushioning was around the play structure for both safety and play value, but

the poured-in-place surfacing they were using Life Floor Studio put together a range of different consistently failed, forcing them into a cycle of refurbishment, even though they had never been the final design took full advantage of Life Floor's satisfied with the results.

local Life Floor agent and contractor, **Grassports** to the top of the structure, as well as play point for **Australia**, stepped in to offer a better option. The kids splashing across the surface.

design options for the council to choose from, and built-in geometry with square, triangles, and inlaid **Life Floor Australia + New Zealand**, along with **designs** as a "hidden treasure" for kids climbing







SugarWorld

Facility: SugarWorld Waterpark **Location:** Cairns, Queenland, Australia


Install Date: August 2019

Installer: Grassports Australia (Queenland)
Designers: Life Floor **Square footage:** 7,000 sq ft **Tile:** Ripple 2.0

Colors: Ocean, Bluebird, Aviator














Pantone®: 9064 RAL: 110 92 05

sRGB: 241 241 222

Pantone®: 120 RAL: 095 90 59

Sunshine

RAL: 020 40 50 Hex: A4343A sRGB: 164 52 58

Hex: D12B92

sRGB: 209 43 146

Hex: F1F1DF

Porcelain

PX.10

Hex: 81B0D2

Hex: A7A8AA

Color Options

We've carefully selected our color to create the appearance of water palette to meet the unique needs of while our range of tans is often used aquatic facilities (and we may have to look like sand. For more subdued thrown in a few more colors, just for environments, many customers opt for fun). No matter what, our tiles last in our family of greys. extreme hot and cold conditions both indoors and outdoors. For maximum customers to use 3 or more colors in comfort, we suggest our lighter color any given application. Multi-colored tiles for outdoor use.

have created several color families that a surface has, the more appealing it is complement each other well in gradient, and the harder it is to spot dirt and wear. geometric, and randomized patterns. Be sure to check out our curated themes Our range of blues is often combined and patterns for design inspiration.

Our Studio team always encourages floors simply look better and are easier As part of our product offerings, we to maintain. The more color and pattern

Hex: DCBFA6

sRGB: 220 191 166



RAL: 310 40 40 Hex: 8246AF sRGB: 130 70 175

sRGB: 255 105 0



RAL: 060 60 20 Hex: B79A81 sRGB: 183 154 129

RAL: 070 70 20 Hex: CDA788 sRGB: 205 167 136

RAL: 050 40 20 Hex: 674736 sRGB: 103 71 54





Themes



High Tide

Our most popular aquatic theme, pairs well with ocean life and bubble die-cuts. High UV-resistance perfect for outdoor applications, including multi-level play structures and splash pads.




Ocean, BX.70 Pantone®: 2144 RAL: 260 40 40



Bluebird, BX.50 Pantone®: 2172 RAL: 250 60 40



Aviator, BX.40 Pantone®: 2191 RAL: 240 60 40



Montauk

Another popular pool deck theme, this one is also popular in community centers, indoors and outdoors.




Mojave, MX.50 Pantone®: 4665 RAL: 070 70 20



Gobi, MX.40 Pantone®: 4675 RAL: 070 80 20





Lagoon

A variant aquatic theme, this combination works especially well with splash pads, or in a mosaic for resort-style pool decks.



Turquoise, TX.50 Pantone®: 7466

RAL: 190 60 45



Iceberg, BX.30 Pantone®: 2169

RAL: 240 70 15





Zuma

This theme is preferred for pool decks, especially in resorts, hotels, indoors and outdoors.



Tiki, *MX.60* Pantone®: 2312 RAL: 060 60 20

Sandbar, MX.30

Pantone®: 7506


RAL: 080 90 20



Mojave, MX.50 Pantone®: 4665 RAL: 070 70 20



Gobi, *MX.40* Pantone®: 4675 RAL: 070 80 20



Seashore

This theme is often used for designs evoking shorelines, ponds, and islands. Especially popular for water parks and on splash pads. Pair with shells and other ocean life die-cuts.




RAL: 070 80 20

Aviator, BX.40 Pantone®: 2191 RAL: 240 60 40 Sandbar. MX.30

Pantone®: 7506

RAL: 080 90 20





Boulder

High-UV resistance theme, perfect for public parks and splash pads.



Boulevard. GX.60 Pantone®: cool Grav 9 RAL: 240 50 05




River Rock. GX.50 Pantone®: Cool Grav 7 RAL: 000 65 00

Foghorn, GX.30 Pantone®: cool Grav 6 RAL: 000 70 00

Themes Continued





Cascade

Another high-UV resistance theme, perfect for municipal pools.




Kestrel, BC.60 Pantone®: 2165 RAL: 230 50 10



River Rock, GX.50 Pantone®: Cool Gray 7 RAL: 000 65 00



Foghorn, GX.30 Pantone®: Cool Gray 6 RAL: 000 70 00

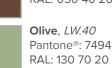


Wilderness

A blend of colors inspired by the forest to evoke the feeling of being in the great outdoors.




Sepia, MX.70 Pantone®: 7582 RAL: 050 40 20



Tiki, *MX.50* Pantone®: 2312 RAL: 060 60 20



Evergreen, LW.70 Pantone®: 2244 RAL: 170 50 35



Rainforest

Great for splash pads and multi-level play structures at zoos, pairs with tropical wildlife diecuts.




Evergreen, LX.70 Pantone®: 2244 RAL: 170 50 35



Lilypad, LX.50 Pantone®: 2464 RAL: 130 70 40



Limelight, LX.40 Pantone®: 7487 RAL: 120 70 70



Oasis

A vibrant mix of blue and green for a bright design that works well with our geometric tile options.



Ocean, BX.70



Pantone®: 2144 RAL: 260 40 40


Iceberg, BX.30 Pantone®: 2169 RAL: 240 70 15

Bluebird, BX.50 Pantone®: 2172 RAL: 250 60 40

RAL: 120 70 70



Aviator, BX.40 Pantone®: 2191 RAL: 240 60 40



Wildflower

This theme is popular in applications for young children, especially splash pads.



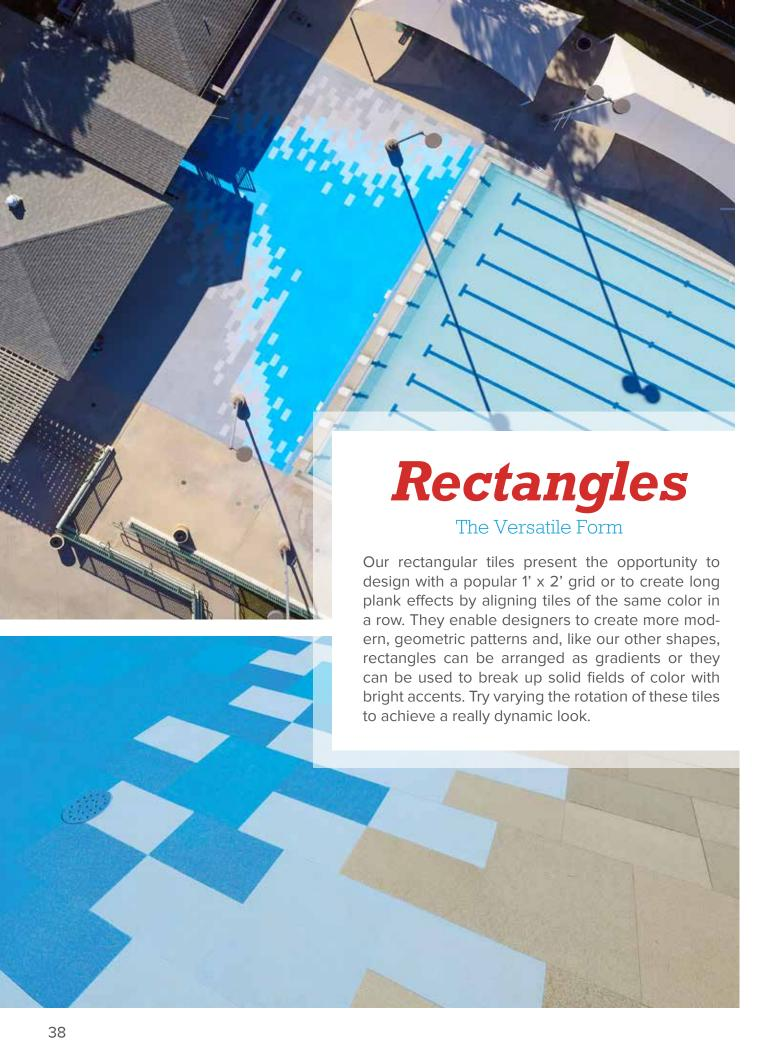
Ocean, BX.70 Pantone®: 2144 RAL: 260 40 40

Iris, VX.60 Pantone®: 2587 RAL: 310 40 40

Aviator, BX.40 Pantone®: 2191



Turquoise, TX.50 Pantone®: 7466 RAL: 190 60 45

















Inlaid Designs

A Color Palette for Every Theme and Occasion


interest to aquatic environments and reinforces branding. The following inlays represent some of Life Floor's ever-expanding library of pre-designed are endless. options, including several shapes that match aquatic themes.

add theming and visual interest to any installation. definitely make it. All inlays are cut at a Life Floor manufacturing site in the USA and are ready for installation at the customer's facility. Inlays can be made in any color

Inlaid shapes provide an extra touch that adds visual and at virtually any size. We can fit several of one shape within a single tile or we can blow up a shape up to cover several tiles. The possibilities

We're always adding to our catalog of inlaid shapes. If you'd like something specific for your These shapes are a fun and cost-effective way to design, let us know - our designers can almost

Here are a few or our favorites:



Large Bubble

Seagrass

Small Fish

Maple Leaf





Large Fish

Interested in a custom design for your installation? Contact us at: solutions@lifefloor.com

44

Small Bubble

Inlaid Design Spotlight In collaboration with:



Fun Spot America keeps its vibrant edge in the entertainment scene by creating lasting, amazing experiences for their guests.

For its new phase of development, Fun Spot approached **Martin Aquatic** to create an exciting, interactive water feature to serve as a landmark attraction across their Orlando theme park. We spoke with **Martin Aquatic Design Studio Manager, Maya Mendelewicz,** about their design process for this hit attraction:

"We wanted to take Fun Spot's motto of "Safe-Clean-Fun" to heart, which is why we turned to Life Floor with its state-of-the-art slip-resistant soft flooring. Working together with the owners of Fun Spot, we talked about how this new interactive water feature would be seen from many different angles—from the two-story carousel to the park's 100-foot-tall Ferris Wheel. With that in mind, and the flexibility of embedding custom-designed art into the splash pad's surface, we developed a floor pattern that would primarily focus on Fun Spot's logo."

The complexity of the Fun Spot logo presented a challenge when Martin Aquatic translated the image from the computer to an inlaid design made of Life Floor tiles. "It was really about simplifying it and making it work with Life Floor. We had to be aware of where the cuts would need to go, and had to think about which colors in their logo would make the design more clean and visible. Although it's a simple pattern, it was important to us to use colors like sunshine to make the floor pop throughout the design."



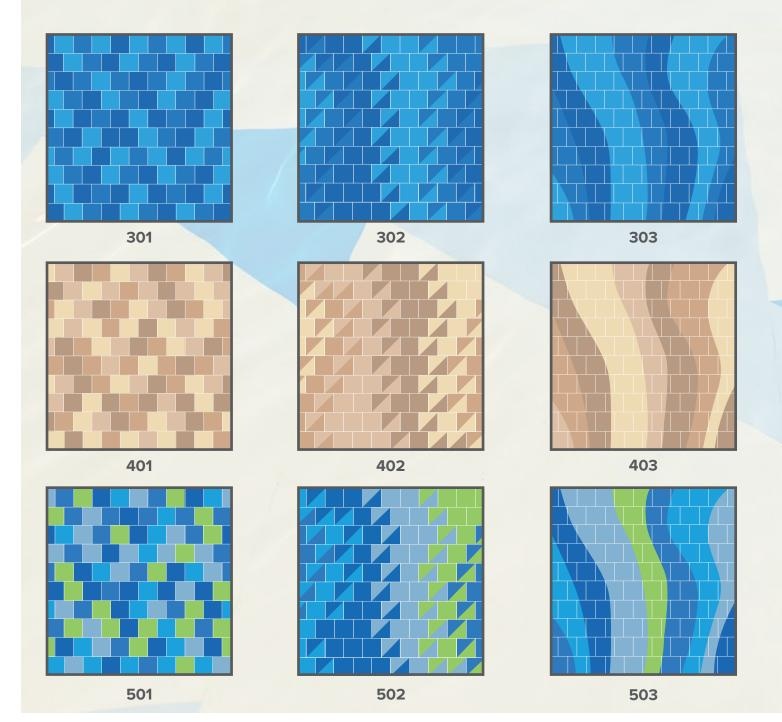


Patterns

To make multi-color floors easier to design, our designers have curated a series of tile arrangements to fit the needs of virtually any aquatic space, whether a water park, splash pad, municipal center, or resort swimming pool.


Our pre-arranged patterns have been possibilities we created around our specific tile shapes. By and hexagon arranging Life Floor tiles in a random order, are limitless!

we create a mottled effect, and by arranging them according to color value, we can create a gradient. Cutting tiles, whether into triangles, waves, or other shapes, can further complete the look. These pages show some basic pattern possibilities with our square, triangle, rectangle, and hexagon tiles but really the options are limitless!



Think Outside the Box.

In 2019, Life Floor introduced two new shape patterns: hexagon and rectangle. With a larger design toolbox to play with, architects and A+D firms are equipped to take their aquatic environments to the next level. Interested in standing out from the pack? Upgrade your aquatic installation with one of these innovative designs.





A more tactile surface that looks and feels as slip-resistant as it is.



A gentle deterrent

When encountering a safety surface as comfortable as Life Floor, some guests like to really push the limits of physical activity. As a gentle reminder that safety is everyone's responsibility, Ripple's new, improved texture features a more tactile grip, while still maintaining the comfortable, non-abrasive surface you expect from Life Floor.

More dramatic relief

Deeper grooves also mean a more defined texture, and a crisper, more polished look for your aquatic facility.

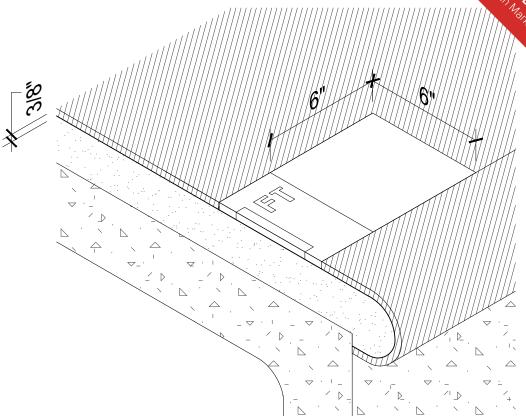


50 5°









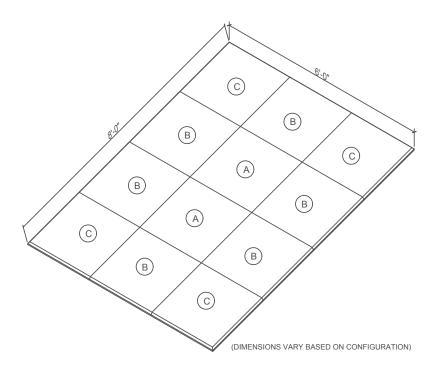
Depth Markers

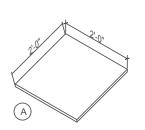
Never use another ceramic depth marker.

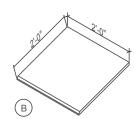
Our depth markers are die cut from contrasting colored tile, which means the **symbols will never fade**. They're made from the same material as our Life Floor tiles, which means they'll **never shatter** like ceramic markers. They feature our famous Ripple texture, which means they're slip-resistant like the rest of our products.

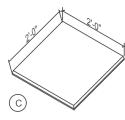
Perfect with any Life Floor installation, or in place of conventional ceramic depth markers in any aquatic facility.

To learn more, visit: lifefloor.com/depth-markers







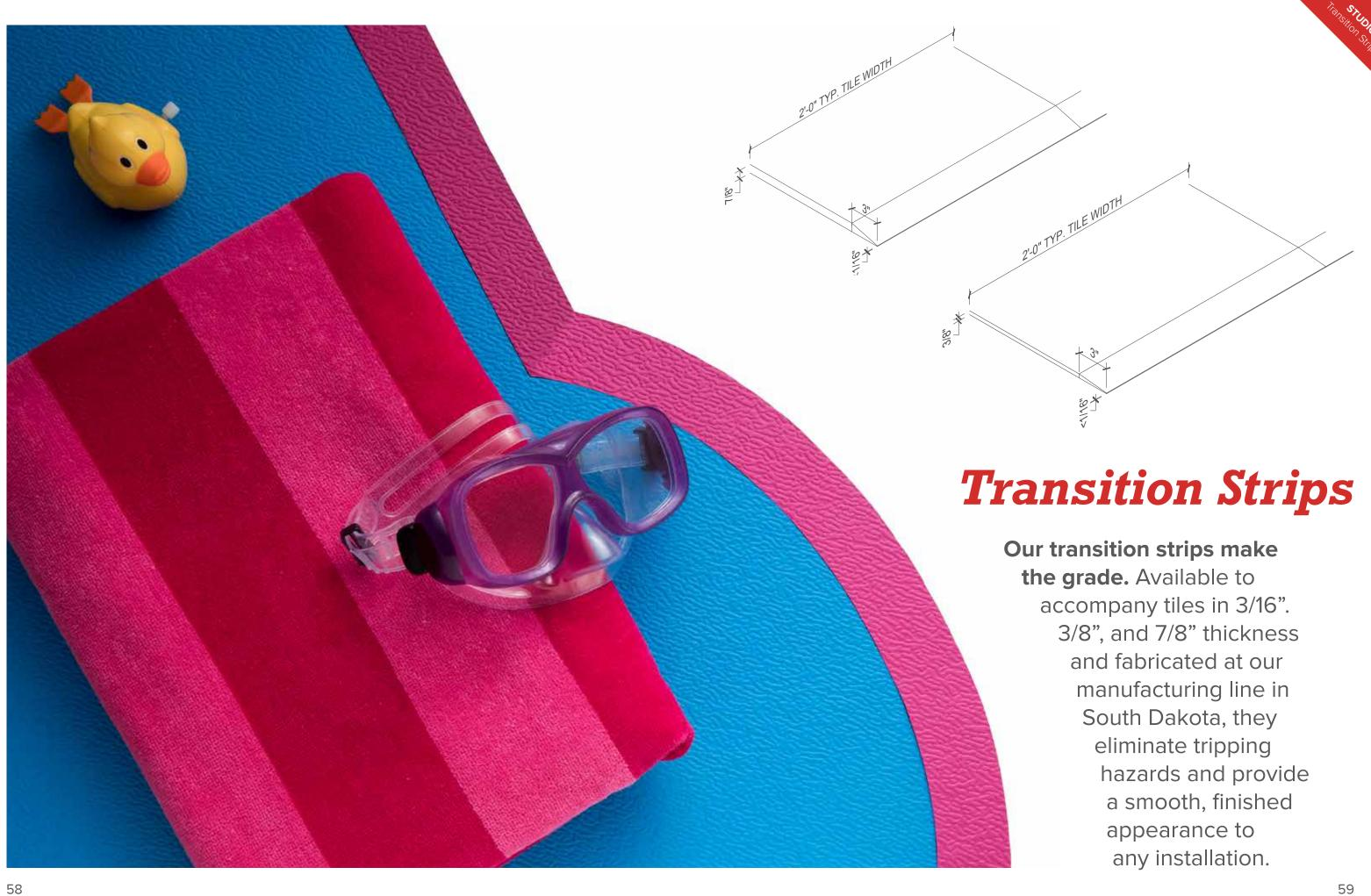


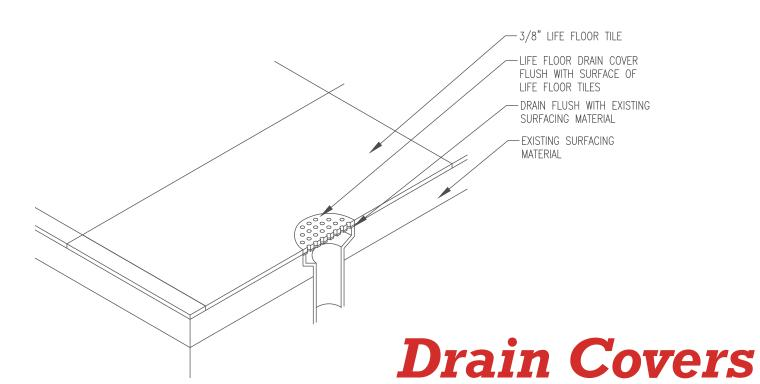
Slide Pads

Life Floor makes the best slide pads money can buy, and we do it for about half the cost of the competition.


Designed to meet the safety and quality standards of today's most challenging water park applications, 7/8" slide pad tiles will never absorb water and remain slip-resistant even when submerged.




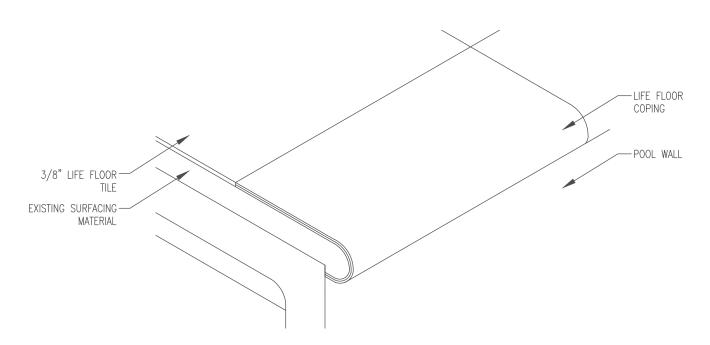




Drains are easy to fit with Life Floor. We simply measure the drain, cut a piece to fit, and arc punch holes to ensure proper drainage.







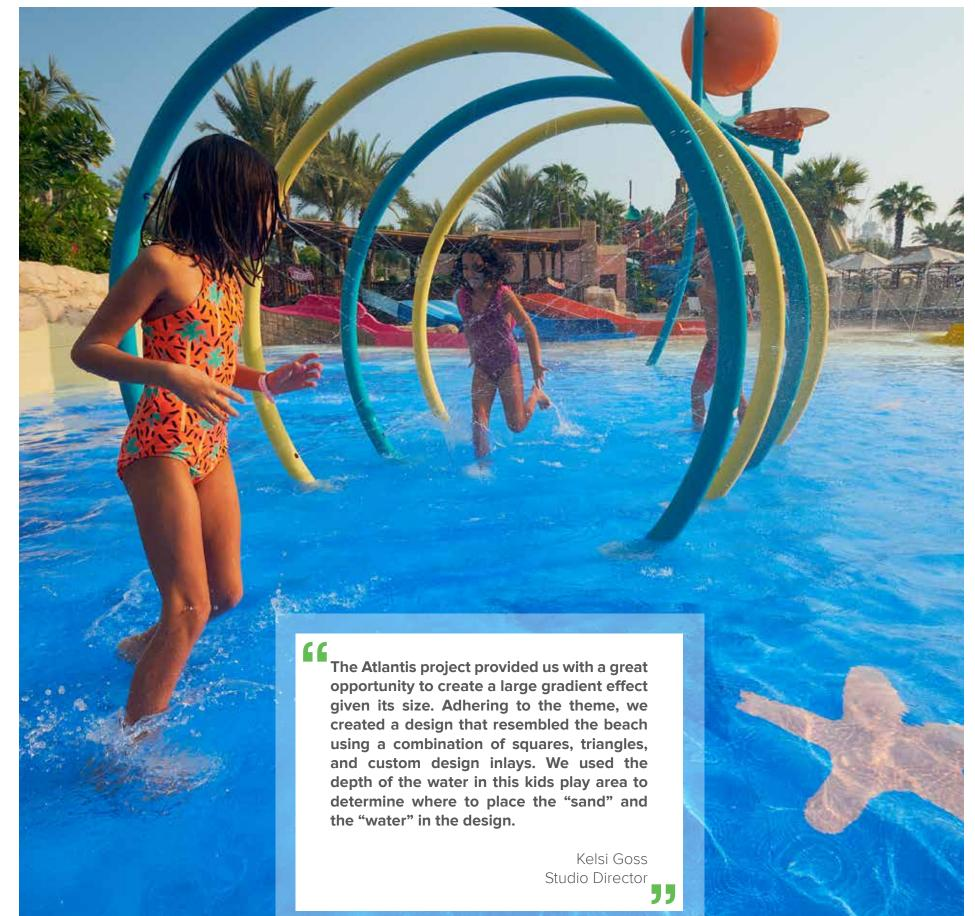
Coping + Wraps

Our 3/16" coping pieces are designed with the flexibility to wrap coping, edge nosing, and staircases to bring Life Floor to the very edge of your pool or play structure.

This solution enables a continuous application of our product to provide a cohesive, overall design solution while increasing safety at the very points where injuries often occur.












Splash Pads







1. Parr Park, Grapevine, Texas, October 2019 (Bluebird, Turquoise, Limelight, Kestrel, Heron Ripple) **2.** Cedarcrest Splash Pad, Bloomington, MN, June 2017 (Ocean, Bluebird, Aviator, Porcelain Ripple) **3.** The Beach, JBR, Dubai, UAE, March 2018 (Ocean, Bluebird, Iceberg, Sandstone, Sandbar, Mojave, and Various Ripple Inlays) **4.** Windsor Hills Resort, Orlando, Florida, March 2018 (Ocean, Iceberg, and Aviator Ripple)
















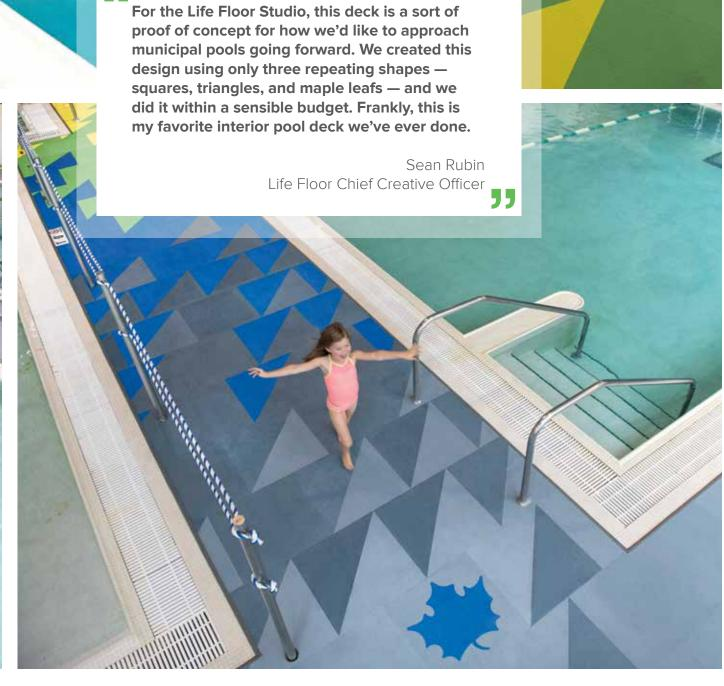






 $^{\prime}$ 4









Indoor Pool Decks Bamboo Bay Waterpark


personal get-away.

to catch as much natural light as where the water started. possible. While space for the buildfeatures for all levels of water comfort.


younger kids, and eliminate the the space. problems they'd been working

Keeping kids active and entertained around for years with their concrete in the winter is no short order, but overlay pool deck, The Indoor with the brand new BAMBOO BAY Tropics Waterpark chose Life Floor at the Indoor Tropics Waterpark, in superbly comfortable 3/8" Slate kids and parents have their own for the majority of the deck in Tiki, Mojave, and Sepia to add warmth The City of Shoreview wanted and tie in with the tropical theme. BAMBOO BAY to be a new kind For additional safety, the edge of of indoor tropical space: a true the pool had a contrasting color, kid's get-away. BAMBOO BAY Kestrel, installed in Ripple 2.0 for was designed with huge windows a visual and physical reminder of

From day one kids have run out was limited, they filled the freely on the surface without 7,000 sq ft space with over 40 play slipping or falling, allowing them to build confidence in and around the water, and parents to feel To maximize the enjoyment of comfortable letting kids explore in







We hardly have any slip and falls on the flooring, or reports of icepack usage. All of that drastically went down. It's been really great for us, everyone here from the guests to the desk staff has been singing their praises of the floor.






Outdoor Pool Decks

All Photos: Dolphin Bay Resort & Spa, Pismo Beach, California, May 2015 (Mojave, Sepia Slate)








Under Multi-Level Structures



1 and 2. Yogi Bear's Water Zone, North Java, New York, September 2017 (Ocean, Bluebird, Aviator Ripple) **3.** Sugarland, Cairns, Queenland, Australia, August 2019 (Ocean, Bluebird, Aviator Ripple)







Under Multi-Level Structures Continued

All Photos: Costa Bavaro, Punta Cana, October 2019 (Ocean, Bluebird, Aviator, Porcelain, Sandstone, Sandbar, Mojave, Sunshine Ripple)





On Multi-Level Structures 1 and 2. Joker Soaker, LEGOLAND®, Winter Haven, FL, April 2015 (Bluebird Ripple) 3. Kings Dominion, Doswell, VA, July 2013 (Bluebird Ripple)

Zero-Depth Entries








- **1 and 2.** Habio Waterpark, Seoul, South Korea, October 2016 (Bluebird Ripple) **3.** The Club, Abu Dhabi, UAE, August 2019 (Turquoise, Lilypad Ripple)
- 4. Massanutten Resort, McGaheysville, VA, October 2013 (Bluebird Ripple)



Edge Pads






- 1. Great Wolf Lodge Concord, Concord, North Carolina, September 2015 (Bluebird Ripple)
- 2. Noah's Ark, Wisconsin Dells, Wisconsin, May 2014 (Bluebird Ripple)
- 3. Great Wolf Lodge Grapevine, Grapevine, Texas, September 2018 (Pomegranate Ripple with Gobi Inlays)



Slide Towers


Photo: River Rock Rustic Board, Custom Texture: Rustic Board



Cruise Ship Water Parks

All Photos: Carnival Imagination, September 2016 (Bluebird Ripple)















Technical Data

Extensive testing has been performed on Life Floor tile, including slip resistance, flame and smoke spread, water and chemical resistance, UV and Ozone stability, temperature stability, and mold resistance.

Download full testing reports and SDS online at lifefloor.com/tech-documents.

Traction/Slip-resistance

ASTM 303-93(2008) BPN Value when wet: Ripple 55-58; Ripple Classic 42-45; Slate 40-42.

Cushioning/Impact Attenuation

ASTM F 1292-10; Standard Specification for Impact Attenuation of Surface Systems Under and Around Play Equipment: 3/8" tile: 1'-0", 7/8" tile: 4'-0".

Water Permeability

ASTM F 1551-09: Standard Test Methods for Comprehensive Characterization of Synthetic Turf Playing Surfaces and Materials: Suffix-DIN 18-035, Part 6: Water Permeability of Synthetic Turf Systems and Permeable Bases: Products will not allow vertical drainage.

Flammability

ASTM E648-03 Critical Radiant Flux Class 1 interior floor finish rating ASTM E84-04 Flame Spread Index 255, Smoke Development Index 300IMO Certified for interior and exterior finishes

Physical Properties

UV Stable, does not support the growth of microbes, closed cell, chemical resistant



Certified to NSF/ANSI Standard 50

Ripple 2.0 in 3/8" is certified to the NSF/ANSI 50 standard for interactive water play venues.

Visit lifefloor.com/nsf50

©2020 MNY Group, LLC

Life Floor is a Registered Trademark of MNY Group, LLC. All Rights Reserved.

Life Floor is made in the USA in South Dakota.

2010 East Hennepin Ave #8 Building 8, Suite 206 Minneapolis, Minnesota 55413

612.567.2813 solutions@lifefloor.com

Photography by Edward Addeo, Jennifer Ceci, Briana Massie, and Garrett Reid.

